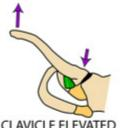
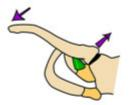
## Movements at Stemoclavicular Joint and Abduction of the Shoulder



CLAVICLE ELEVATED AT DISTAL END, MEDIAL END DEPRESSES



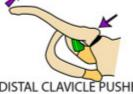
DISTAL CLAVICLE IS PUSHED FORWARDS, MEDIAL END RETRACTS

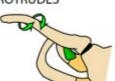






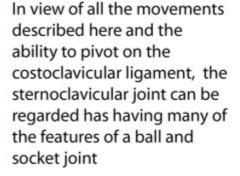
AT REST

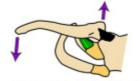




DISTAL AND MEDIAL CLAVICLE CAN ROTATE TOGETHER







CLAVICLE DEPRESSED AT DISTAL END, MEDIAL END **ELEVATES** 

## ABDUCTION AT SHOULDER

- External rotation: infraspinatus (suprascapular n)
- Rotation of scapula: Trapezius (spinal XI) Serratus anterior lower fibres (long thoracic n)
- Mostly deltoid (axillary n) Supraspinatus (suprascapular n)
- Supraspinatus (suprascapular n) & some deltoid (axillary n)

